

RLP STERLING EXTRA YIELD BOND FUND FACTSHEET

July 2024

Objective

Aim: The fund's objective is to achieve a high level of income. The fund seeks to

achieve a gross redemption yield of 1.25 times the gross redemption yield of the

FTSE Actuaries British Government 15 Year index.

Investment process: The fund invests in a broad range of fixed interest securities, including

investment grade, sub-investment grade and unrated bonds. The fund manager takes positions within those bond market sectors that he believes offer the best value. The fund invests in higher yielding investment grade bonds (typically A and BBB); unrated bonds; and sub-investment grade bonds. He will allocate between these three components based on our views regarding each area.

Management style: Active

Fund details

Launch date: 26th March 2010

Fund size: £506.08m

ABI Sector: Sterling Strategic Bond

Benchmark: 75% Sterling Non Gilts Bbb Index, 25% Merrill Euro Currency Hedged Index

Manager: Eric Holt

Fund Management Charge: 1.00%Investment Expenses: 0.00%Total Expense Ratio: 1.00%SEDOL: 866B321

All data as at 30.06.2024.

Performance

Past performance is not a guide to the future. Prices can fall as well as rise meaning you may not get back the full amount of capital originally invested. Investment returns may fluctuate and are not guaranteed.

	Percentage Change					
	30.06.2023 - 30.06.2024 % Chg	30.06.2022 - 30.06.2023 % Chg	30.06.2021 - 30.06.2022 % Chg	30.06.2020 - 30.06.2021 % Chg	30.06.2019 - 30.06.2020 % Chg	
RLP Sterling Extra Yield Bond	12.97	0.79	-3.61	14.63	-4.82	
Benchmark	10.97	-3.06	-15.54	5.78	3.08	

	Compound Annual Growth Rate				
	Fund Volatility	3 Years	5 Years	10 Years	15 Years
RLP Sterling Extra Yield Bond	5.65	3.15	3.67	5.10	-
Benchmark	-	-3.14	-0.19	2.09	-

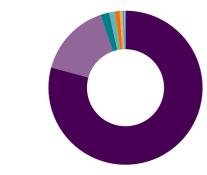
Source: Lipper, as at 30.06.2024. All performance figures have been calculated net of the Fund Management Charge applicable to the fund.

The fund volatility figure shown is the annualised standard deviation of the monthly returns on the fund over a 3 year time period to 30.06.2024. Standard deviation is a measure of the spread of monthly returns around the average (mean) return. A higher volatility figure indicates that the fund has produced a wider range of returns over the three year period while a fund with a lower volatility figure has been more stable.

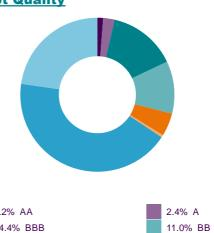
Top ten holdings


	Holding	%		Holding	%
1	ELECTRICITE DE FRANCE SA 5.875% 31/12/2079	2.47	6	CENTRICA PLC 6.5% 21/05/2055	1.87
2	CO-OPERATIVE GROUP HOLDINGS (2011) 7.5% 08/07/2026	2.31	7	M&G PLC 6.34% 19/12/2063	1.80
3	ABBEY NATIONAL PLC 10.0625% 31/12/2079	2.01	8	PHOENIX GROUP HOLDINGS PLC 5.75% 31/12/2079	1.65
4	Abbey National 10 3/8% Non Cum Stlg Pref GBP1	2.00	9	ELECTRICITE DE FRANCE SA 6% 31/12/2079	1.56
5	INTULN_13-11 8.75% 06/12/2028	1.96	10	HEATHROW FINANCE PLC 3.875% 01/03/2027	1.53

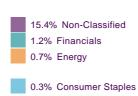
Sector weighting















All data as at 30.06.2024.

Risk factors

It is important that you understand the potential risks associated with this fund. We have detailed below the specific risks we think you should be aware of. For further information on each of these risks please refer to our **Guide to Fund Risks**.

Exchange Rate	Yes	Property	Yes
Emerging Markets	No	Higher Risk Fund	No
Concentrated Portfolio	No	Derivatives	Yes
Smaller Companies	No	Equities	Yes
High Yield Bonds	Yes	Bonds	Yes
Sector Specific Roy	al Londor	Money Market	Yes
		Stock Lending	Yes

We're happy to provide your documents in a different format, such as Braille, large print or audio, just ask us when you get in touch.

All of our printed products are produced on stock which is from FSC® certified forests.

Source: FTSE International Limited ("FTSE") © FTSE 2024. "FTSE®" is a trade mark of the London Stock Exchange Group companies and is used by FTSE International Limited under licence. All rights in the FTSE indices and / or FTSE ratings vest in FTSE and/or its licensors. Neither FTSE not its licensors accept any liability for any errors or omissions in the FTSE indices and / or FTSE ratings or underlying data. No further distribution of FTSE Data is permitted without FTSE's express written consent.

The Royal London Mutual Insurance Society Limited is authorised by the Prudential Regulation Authority and regulated by the Financial Conduct Authority and the Prudential Regulation Authority. The firm is on the Financial Services Register, registration number 117672. It provides life assurance and pensions. Registered in England and Wales number 99064. Registered office: 80 Fenchurch Street, London, EC3M 4BY. Royal London Marketing Limited is authorised and regulated by the Financial Conduct Authority and introduces Royal London's customers to other insurance companies. The firm is on the Financial Services Register, registration number 302391. Registered in England and Wales number 4414137. Registered office: 80 Fenchurch Street, London, EC3M 4BY.

July 2024 B66B321